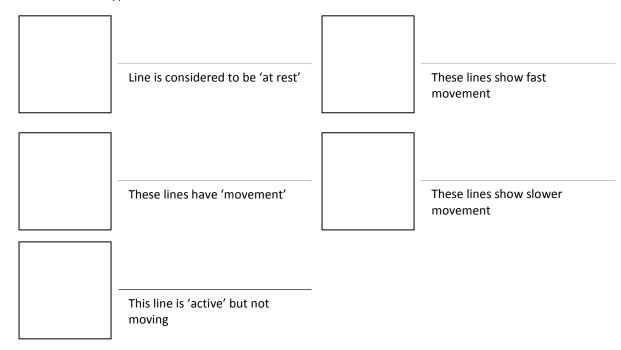
AVI 10 Wilson

A **line** begins as a dot and creates a path. Lines can change the message of your work. They are a powerful art tool!


TYPES OF LINES:


There are five basic types of lines:



<u>REMEMBER</u>: Lines can also have different:

- SIZES(long, short, wide, narrow
- **DIRECTION** (up, down, diagonal, zigzag, spiral)
- **MOOD** (gentle, harsh, delicate, calm, excited)
- **MOVEMENTS** (fast, slow, calm)








A harsh, fast-moving line

A relaxed, slow-moving line

A calm line



A tense dramatic line



A relaxed, graceful line

How LINE is used in art:


- **Create texture:** Repeated lines can be used to create a rough surface
- Show value: (shading) Lines close together create a dark area; lines spaced apart creates a light area (hatching and cross-hatching)
- ***** For decorations or patterns in designs
- ✤ Create lettering
- ✤ Create contours (outlines) or an object
- To show gestures and movement

PRACTICING LINES...

Choose two words (actions) from the following list:

swimming	burning	praying	rocking
flowing	jumping	marching	running
dancing	crawling	laughing	growing
wagging	writing	flying	

ILLUSTRATE (Draw) the words you have chosen by using different lines only to create a picture representing the word. Do not draw objects. Be prepared to share your ideas:



LINE ASSIGNMENT #1 COMPLETE THE FOLLOWING:

Name:_____ Date: _____

1. Draw a railroad track with lines to show depth/distance as it travels away into the distance.



2. Create a pattern showing each of the following lines. Use different line styles to make your pattern interesting.

Diagonal	Horizontal	Vertical

3. Write your signature (first name) showing the following moods:

Happiness	Anger	Fear	Sadness